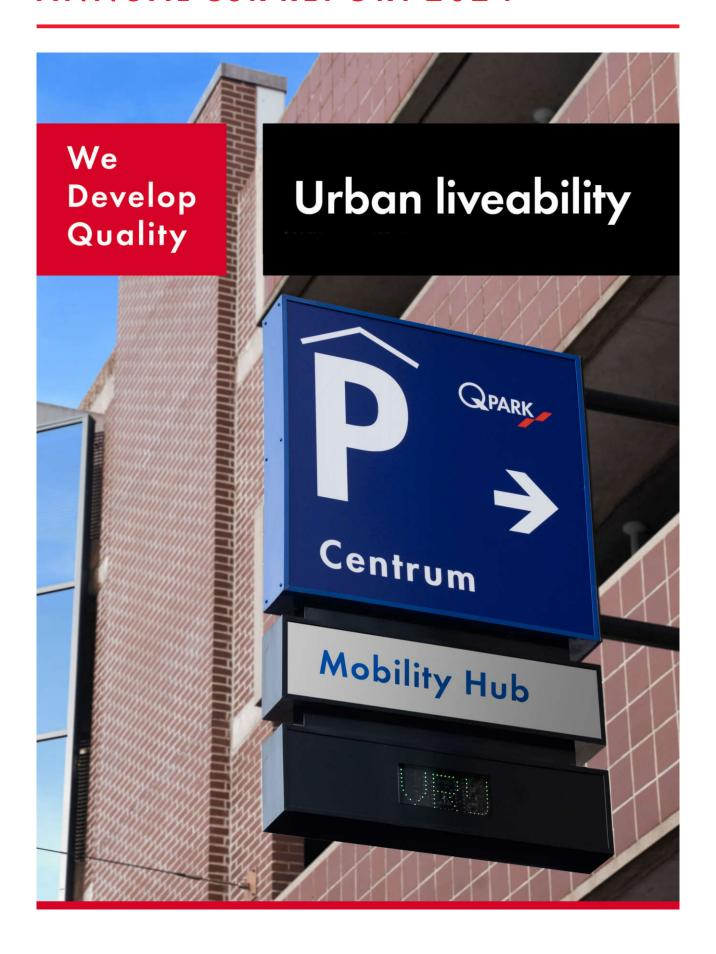
ANNUAL CSR REPORT 2024





Accessibility

Parking in urban areas

Off-street parking facilities have a positive impact on the quality of life in urban areas and in large cities in particular. After all, a city is more attractive if it is easily accessible while having fewer cars parked on streets and town squares. With our parking facilities and services, we contribute to the accessibility of vital functions.

Some visitors prefer to travel as close as possible to their final destination by car and are willing to pay for that service, others opt for a more economic journey including Park+Ride or Park+Walk.

Inner-ring purpose-built parking facilities particularly enhance accessibility while maintaining mobility and access for all. They reduce inner-city search traffic and on-street parking which, in turn, improves the liveability for residents and visitors alike.

With purpose-built parking facilities at varying distances from the city centre and with varying parking tariff schemes, Q-Park contributes to:

- accessibility to amenities such as public transport, hospitals, shops and events;
- decreasing traffic searching for a place to park;
- I freeing up public space for urban parks and town squares;
- I creating opportunities to reduce onstreet parking;
- I nudging motorists to make informed choices;
- I creating sustainable parking solutions;
- decreasing subsidised parking, by pursuing the 'user pays' principle.

We select strategic locations

We capture value through our portfolio of purpose-built and off-street parking facilities (PFs) at strategic locations: in or near multifunctional inner-city areas, at or near major transport stations, and at hospitals.

In cities where we operate three to five or more car parks, we become a highly efficient parking operator and profound mobility partner. We can then engage in meaningful dialogue with other parking and mobility partners, including:

- providers of parking route information systems;
- urban planners on capacity and routing traffic;
- shared mobility and public transport providers;
- I landlords to efficiently operate their car parks;
- I parking tariff policy makers.

With our integrated and connected expertise, municipalities can take multiple measures to:

- reduce traffic searching for a place to park;
- I improve air quality and reduce emissions;
- provide for sufficient parking capacity and proper usage, both on- and off-street;
- create a more liveable urban environment.

Multiple contract types

We work with a range of contract types to provide value for our stakeholders.

- We capture value for public and private landlords by offering a range of contract types and value propositions.
- We operate parking facilities that we own, have in concession or lease contract, and we manage parking facilities under management contracts too.
- We also have control fee contracts in our portfolio, ensuring that parking capacity is used according to set rules and regulations.

Results

We operate in seven western European countries: Netherlands, Germany, France, Belgium, UK, Ireland and Denmark where we are present in more than 360 cities. We operate three or more PFs in 89 cities and five or more PFs in 51 cities.

We now have a total of 5,374 parking facilities in our portfolio and 1,038,852 parking spaces.

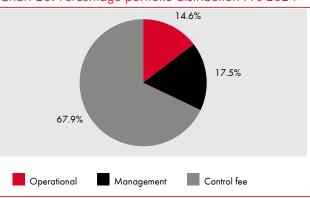
We manage more than 3,600 control fee contracts, serving more than 177,800 parking spaces which

are regulated by private or public parking rules and regulations, and controlled by our parking attendants.

The following table shows the numbers of parking facilities (PFs) and parking spaces (PSs) in the most important contract forms.

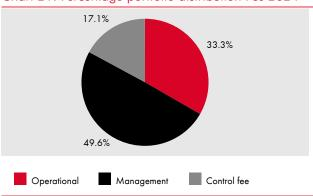
The following chart visualises our parking facility portfolio between operational, management and control fee business.

Chart 20: Percentage portfolio distribution PFs 2024



The following chart visualises our portfolio of parking spaces between operational, management and control fee business.

Chart 21: Percentage portfolio distribution PSs 2024



While the control fee portfolio accounts for the largest share of parking facilities in our total portfolio, about 66%, analysing the number of parking spaces, shows our operational and management portfolio to be about 83% of our parking spaces.

Table 2: Q-Park portfolio in contract types

	2022	2023	2024
Total Parking Facilities (PFs)	3,460	3,616	5,374
Operational portfolio	821	768	786
Management portfolio	286	310	941
Control fee portfolio	2,353	2,538	3,647
Total Parking Spaces (PSs)	677,979	706,223	1,038,852
Operational portfolio	346,455	347,518	346,085
Management portfolio	221,901	230,689	514,909
Control fee portfolio	109,623	128,016	177,858